



Simulations of the edge plasma: the role of atomic, molecular and surface physics

D. P. Coster, S. Gori

Max Planck Institute for Plasma Physics, EURATOM Association, Garching, Germany.

X. Bonnin

CNRS-LIMHP, Université Paris 13, F-93430 Villetaneuse, France.

D.Reiter

Institut für Plasmaphysik, FZ Jülich, EURATOM Association, Jülich, Germany.

A.Kukushkin

ITER Organization, Cadarache, France.

P. Krstic Oak Ridge National Laboratory, Oak Ridge, TN, USA.

P. Strand Chalmers University, Gothenburg, Sweden. L.-G. Eriksson

CEA, IRFM, F-13108 Saint-Paul-lez-Durance, France.

Contributors to the EFDA TF ITM





 Fusion & Energy Production Simulations of the Edge Plasma -SOLPS EFDA TF ITM -Data needs -Proposed access mechanism

24/10/2008





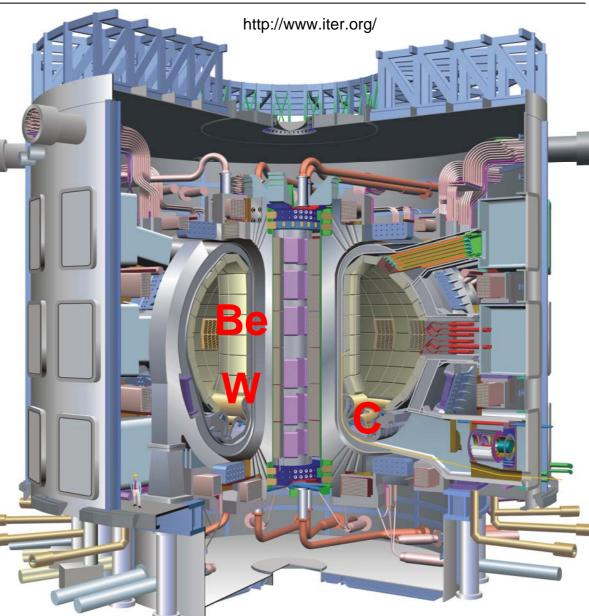
 Controlled Thermonuclear Fusion presents a possible base load electric power provider Next step of the Magnetic Confinement approach is ITER, currently being built by 7 parties -First plasma predicted for 2018







		Units
Plasma Major Radius	6.2	m
Plasma Minor Radius	2.0	m
Plasma Volume	840	m3
Plasma Current	15.0	MA
Toroidal Field on Axis	5.3	Т
Fusion Power	500	MW
Burn Flat Top	>400	S
Power Amplification	>10	





- Walls/Targets
 W
 - Many charge states
 - Data still somewhat uncertain
 - Be
 - Alloying with W
 - C
 - Hydrocarbon chemistry (C_iD_jT_k)
 - Tritium co-deposition
 - Hence probable
 - removal before DT phase

- Unavoidable
 D, T
 - Molecules (D₂, DT, T₂)
 H (at the beginning)
 - He
 - Added (radiation cooling)
 - Ne, Ar, Kr
 - Increase sputtering of W
 - N (?)
 - Molecules
 - Uncertain sticking
 - Others – H, O, F, Fe, Ni, Cu



Simulations



1d

Real problem is 3d space, 2/3d velocity

24/10/2008





- Plasma
 - Fluid description
 - Density of ion charge states
 - Parallel momentum of ion charge states
 - Electron and ion temperatures
 - Potential

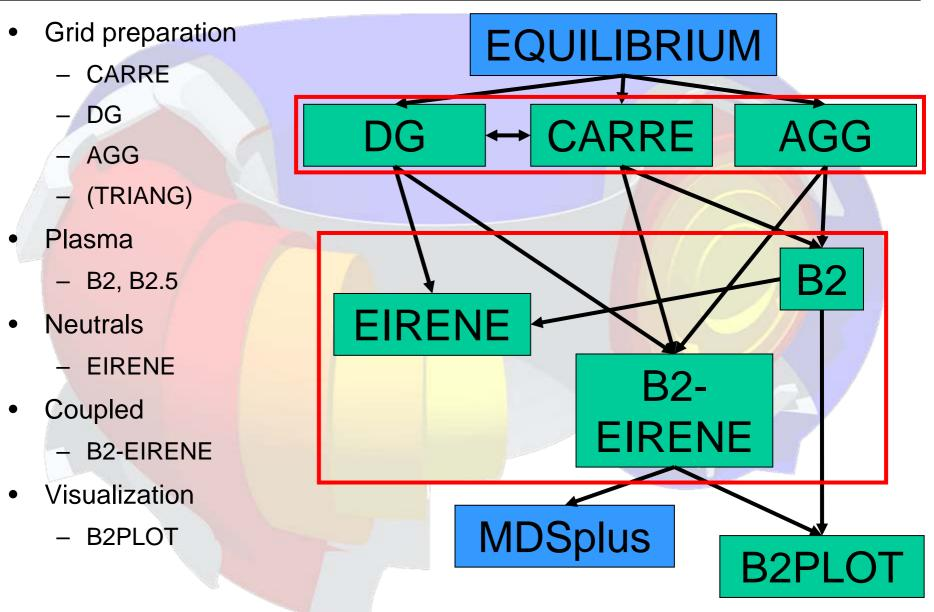
- Neutrals
 - Either
 - Fluid (2d)
 - Kinetic (3d mapped to 2d)
 - Inc<mark>lude</mark>
 - Recycling
 - Sputtering
 - (photon transport)

24/10/2008



SOLPS





24/10/2008





- Plasma code (B2)
 - Rate coefficients
 - Ionization, recombination, electron cooling, charge exchange
 - Rates
 - Sputtering, reflection

- Post-processing
 - Spectral line emissivity

- Neutrals code (EIRENE)
 - Rate coefficients
 - Ionization, recombination, electron cooling, molecular break-up
 - Cross Sections
 - Charge exchange, elastic collisions
 - Rates
 - Sputtering, reflection
 - Photon emissivity, etc for photon transport

24/10/2008



SOLPS: A&M Data, in more detail

- B2 atomic data
 - Pre-processor (b2ar)
 prepares tables
 - from one of
 - ADPAK
 - STRAHL
 - ADAS
 - H/D/T data overwritten by a standard model ("Weisheit")
 - Option to prevent this
 - Energy in recombination was assumed to be radiated
 - Fixed

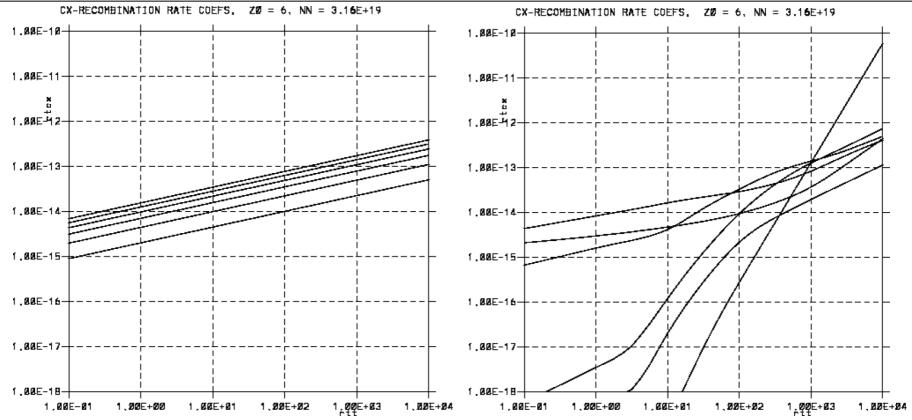
- Charge exchange data was provided by a simple fit
 - Good for D
 - Not so good for
 everything else →
 - Replaced by the use of ADAS data
 - Turned out that there was not that much CX data in ADAS
 - » And some of it was set to 0
 - » And for D the only non-zero data was wrong

24/10/2008



CX data for C





- Left: fit
- Right: ADAS

- Fit not very good!
- Not only need good data, but also need the good data in the codes!

24/10/2008





- B2 surface data
 - TRIM tables accessed at run time
 - Models for chemical sputtering (Roth formula or constant yield)
 - Simple model for mixed materials
 - Simple model for Be suppression of chemical sputtering
 - Thermal model for plates also needs data
 - Thermal conductivity
 - Multiple external files needed at run time

EIRENE

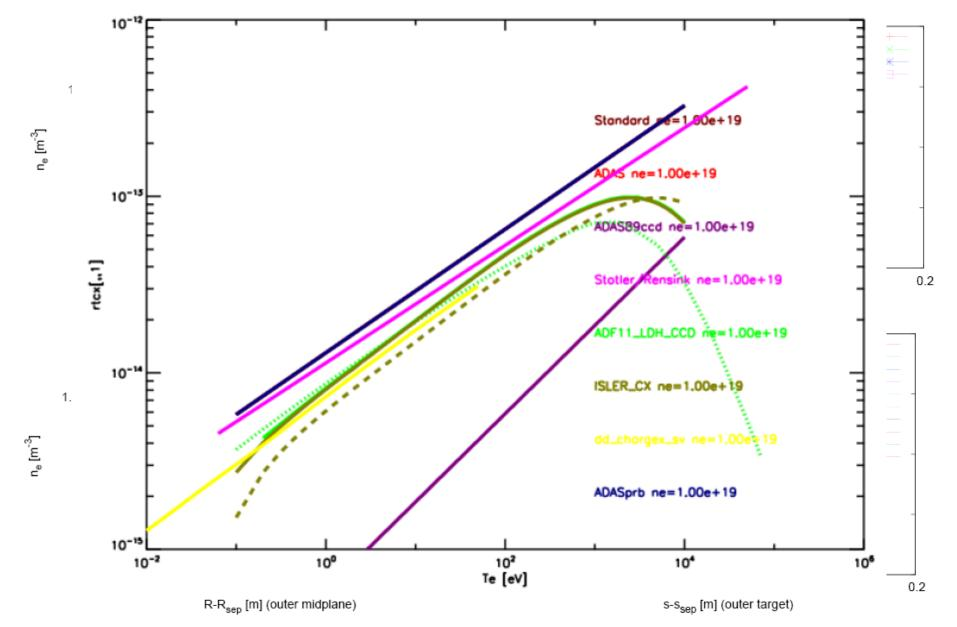
- Most of the A&M data from polynomial fits
 - 9th order polynomials of 1 variable
 - 9x9th order polynomials of 2 variables
 - Problems with extrapolation
- Surface data from external files
 - TRIM (one file)
 - MARLOWE
 - Individual files for TRIM

24/10/2008









24/10/2008



EFDA-ITM-TF Charge

Aims of ITM-TF

Originally prepared for the General Meeting of the Integrated Tokamak Modelling Taskforce (September 2008) by Par Strand (Task Force Leader)

- Co-ordinate the development of a coherent set of validated simulation tools
- Benchmark these tools on existing tokamak experiments
- Provide a comprehensive simulation package for ITER and DEMO plasmas.

Remit

- Development of the necessary standardized software tools for
 - interfacing code modules and
 - accessing experimental data.

Medium term

 support the development of ITER-relevant scenarios in current experiments,



Introduction

- A wide range of AMNS data are needed by the ITM-TF.
- AMNS data are needed by several IMPs, especially IMP#3 (transport) and IMP#5 (sources).
- The AMNS task was therefore placed directly under the TF leadership.
- The task was started this year, and we have so far had three remote meetings.

• Originally prepared for the **General Meeting** of the Integrated Tokamak Modelling Taskforce (September 2008) by Lars-Goran Eriksson (Deputy Task **Force Leader** and coordinator of the AMNS Working Group) Modified and presented by DPC at the 2008 **ADAS Workshop**



IMP needs

- IMP#3 (the ITM-TF project dealing with modelling of plasma transport and discharge evolution) has been reviewed. In particular, for the ETS (European Transport Solver), which should deal with core transport, the following is needed:
- Rate coefficients (as a function of n and T) for
 - ionization,
 - recombination,
 - charge-exchange,
 - nuclear reaction rates
 - cooling rates
- ionization potential
- The elements needed are:
 - High priority (needed in 2008)
 - H, D, T, He, C
 - Lower priority (not needed until 2009 or later)
 - Be, O, N, Ne, Ar, Mo, Ni, Li, Si, B, W

- IMP#5 deals with Heating, Current Drive and Fast particles
- The main needs of atomic data are for Neutral Beam Injection, charge exchange losses, and synthetic diagnostics (e.g. of high energy NPA at JET)
 - Electron impact ionisation cross sections
 - Ion impact ionisation cross sections
 - Charge exchange cross sections
- Nuclear data for fusion reactions and other nuclear reactions between fast ions and impurities for diagnostics.

On the use of Atomic, Molecular, Surface and Nuclear (AMNS) data in the ITM-TF

- Version control of data imported to the ITM-TF data base is mandatory.
- The provenance of the data must be accurate and stored in the ITM database
- For "production" runs with ITM-TF codes using AMNS data it is important that the data have been given a stamp of approval by an expert.
- The AMNS data must be communicated to ITM-TF codes via a standardised interface (this should also ensure coherence between different ITM-TF codes needing the same type of data)

TED TOKAMAK MODELLING



Accessing the AMNS data

Physics code

- Access to AMNS data only via interface
 - initialization (2)
 - finalization (2)
 - querying parameters (2)
 - setting parameters (2)
 - getting data (1)
- Separation between use of the data and the implementation of the data
- Code author doesn't need to become an expert in AMNS
- Ensures compatibility between codes

AMNS implementation

- Only accessed by a set of defined calls
- Implementation by AMNS experts
- Different versions can be supported
- Different implementations
 possible
 - Analytic formulae
 - Table lookup
- "Old" versions should always be recoverable (even if wrong)
- Should become easier to implement "new" data

24/10/2008

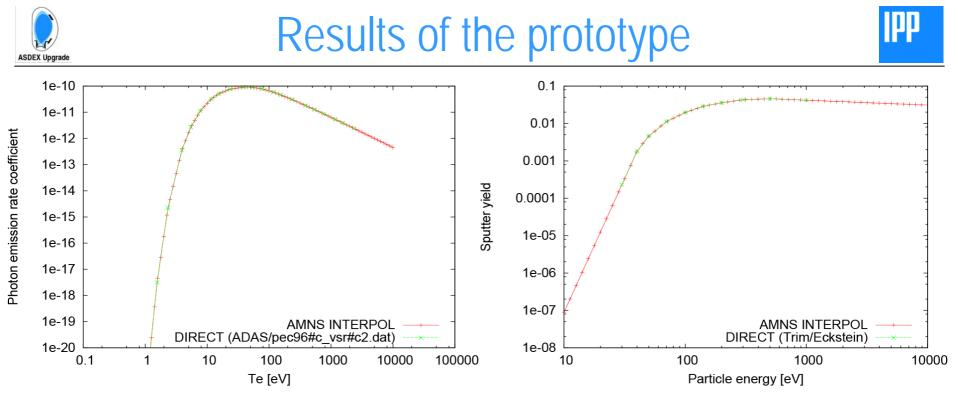


An example



- A prototype has been implemented
 - As a F90 module using derived types
 - Interface will handle error estimates in the AMNS data!

```
call ITM AMNS SETUP(amns)
query%string='version'
call ITM AMNS QUERY(amns, query, answer)
. . .
call ITM AMNS SETUP TABLE(amns, lr rx, species lr, amns lr)
query%string='source'
call ITM AMNS QUERY TABLE(amns lr, query, answer)
set%string='nowarn'
call ITM AMNS SET TABLE(amns lr, set)
call ITM AMNS RX(amns lr, rate(:,:,0), ne, te)
call ITM AMNS FINISH TABLE(amns lr))
call ITM AMNS FINISH(amns)
```



Left: comparison with ADAS (A)

Right: comparison with TRIM (S)

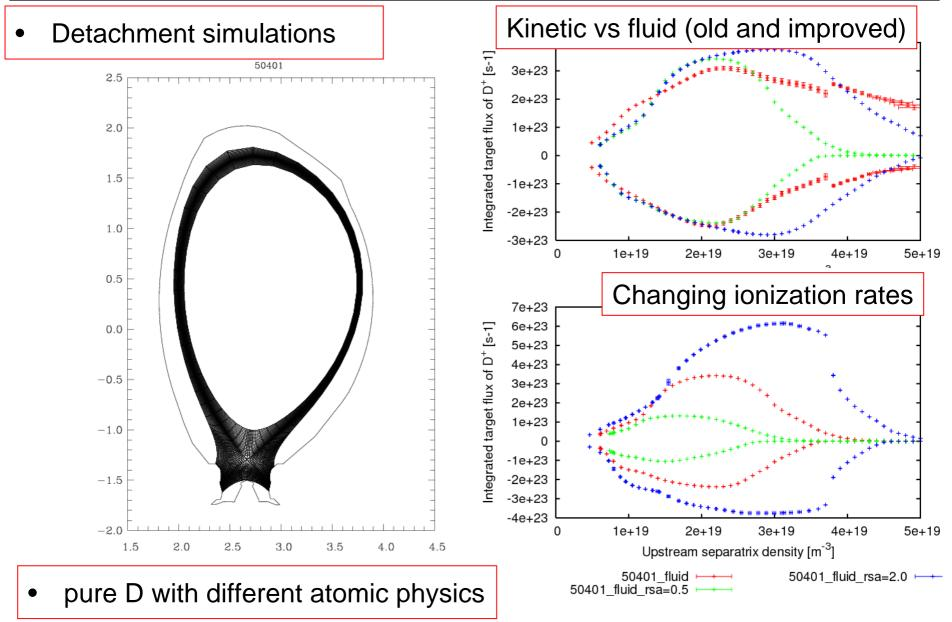
Will also be able to handle 3d (& more) dependencies

24/10/2008



Back to some SOLPS results, JET





24/10/2008



Implementation of the bundled charge state model in SOLPS5.0



- Full backward compatibility and user transparency
 - Old species data format: Z_a , Z_n , A_m , Z_a^2
 - New data format: $Z_{a,min}$, $Z_{a,max}$, Z_n , A_m
- Full recovery of old results
- . New ADAS rate arrays $Z_a(n_e, T_e)$, $Z_a^2(n_e, T_e)$, $E_i(n_e, T_e)$
- Now need n_e saved in plasma state file and properly updated! (Quasi-neutrality equation becomes recursive)
- Conversion tools to change between bundling schemes
- No bundling allowed with neutrals (too different physics)

Originally presented at the ADAS Workshop, Ringberg, 10-12 October 2007 (X. Bonnin)



D+Ar test case

1.00

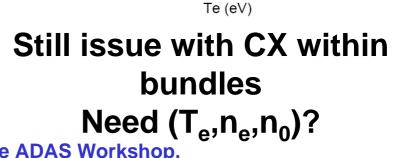


#01

#02

- AUG #16151
 - Reference: All charge states:

 - D_0 , D^+ , Ar_0 , Ar^{+1} , Ar^{+2} , ..., and Ar^{+18} **« Natural » bundling:** \rightarrow 0.10 D_0 , D^+ , Ar_0 , Ar^{+1} , Ar^{+2-+6} , Ar^{+7} , Ar^{+8} , Ar^{+9-+14} , Ar^{+15} , ..., Ar⁺¹⁸
 - Both cases:
 - Identical boundary conditions and transport
 - Fluid neutrals
 - Converged to machine accuracy



10³

 10^{4}

10⁵

 10^{2}

Argon

Originally presented at the ADAS Workshop, Ringberg, 10-12 October 2007 (X. Bonnin)

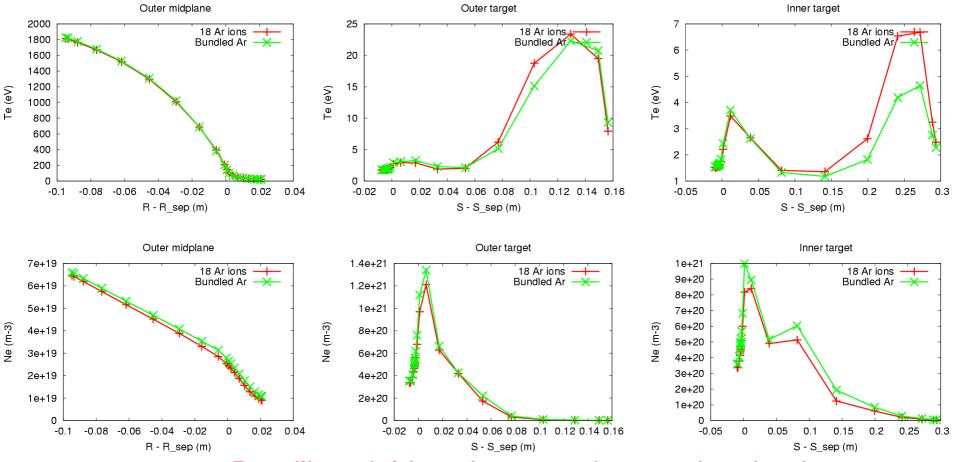
0.01 10⁰

 10^{1}



Results comparison (OMP T_e and n_e , targets)

pρ

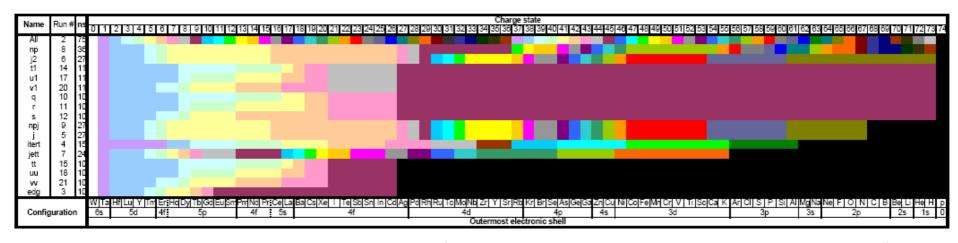


Bundling yields quite a good approximation !

Originally presented at the ADAS Workshop, Ringberg, 10-12 October 2007 (X. Bonnin)



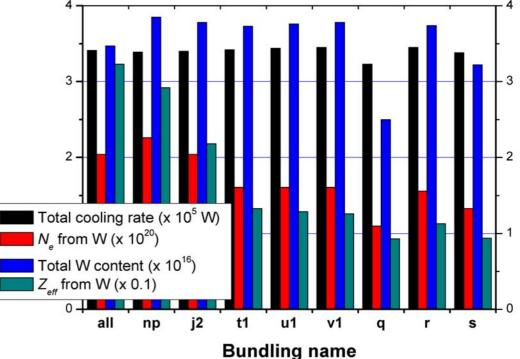




From **Xavier Bonnin** (CNRS, Paris)

Calculations for AUG are in progress with SOLPS using different bundling options for W

Results are very preliminary!



24/10/2008

Challenges: survey responses

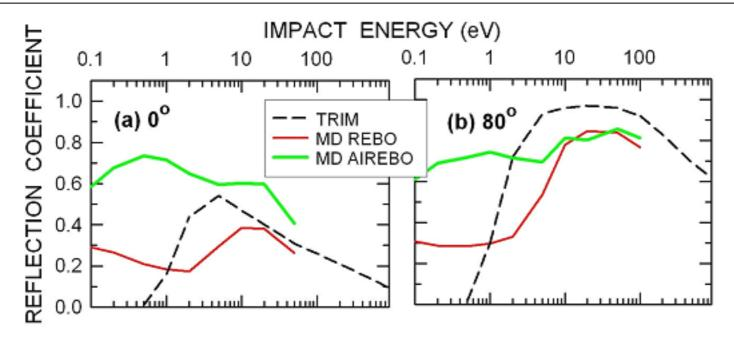
• Atomic cross-section data

GRATED TOKAMAK MODELLING

- What AMNS data do you (or will you) need? Which species, reactions, etc? [From a questionnaire sent out to data consumers in IMP3]
 - the differential cross-sections for plasma-neutral, neutral-neutral and plasma-impurity reactions (elastic, excitation, ionization, dissociation, ...) for H, D, T, He, C, W, Be, ...
 - Energy and incident angle dependent recycling coefficients for H, D, T, H₂, D₂, T₂, HD, HT, DT, He on C, W, Be. Energy (particle flux) and incident angle dependent (total = chemical + physical) sputtering coefficients for C, W, Be. I need the velocity distribution function of recycled and sputtered particles.
- Much more data on mixed materials H/Be/C/W alloying and material properties.
- The possibility to have a dependency of atomic rates not only on local properties ($T_e/n_e/...$) but also on non-local properties ($\nabla T_e/\nabla n_e$ or gradient lengths). Is that feasible at all?







(a) and (b) Reflection coefficient as a function of impact energy for H atoms impinging on pure amorphous carbon (a-C) at two incident angles with respect to the surface normal. Results are displayed for MD simulations using REBO and AIREBO potentials and TRIM calculations

From: HYDROGEN REFLECTION IN LOW-ENERGY COLLISIONS WITH AMORPHOUS CARBON, C. O. Reinhold, P. S. Krstic, and S. J. Stuart

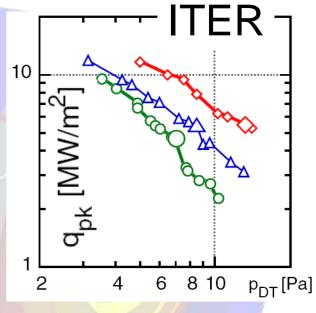






Hopefully this talk has given

- An indication of the needs of (a part of) the fusion community for Atomic, Molecular, (Nuclear) and Surface data
- Some sense of new developments & needs
- A sense of how the fusion modelling community in Europe is planning to use AMNS data in the future
- Help in identifying where we might not be using the "best" data
- AMNS "improvements" (such as the release of the ADAS W data) allow us to explore new physics!



Kukushkin et al, NF 45 (2005) 608-616

Introducing new atomic physics does change the results!

24/10/2008